

MONTHLY RATE MOVEMENT Jan-2025

Dear All Cotton Friends,

In our mission to give Daily Spot Rate Team Gujcot is getting valuable support from Gujcot broker's panel. We appreciated their humble service to the trade. Gujcot Team is giving daily closing of Indian and foreign futures rates.

In this report we have provided Following Rates during the month.

- Daily Physical Spot Rate
- MCX Cotton Daily Closing Rate
- USD-INR Exchange Rate Closing
- Cotlook Index
- ICE Future Closing
- NCDEX Kapas Rate
- MCX Future Closing
- NCDEX and MCX converted into Rs. Candy Rate

We hope it will be useful to all the stake holders of Textile Value Chain.



- The NY Futures showed little movement throughout the month, with the March contract trading within a narrow range of 68.68 to 65.88 cents per lbs. On the last day of the month, it broke the psychological support level of 66 cents, closing just below it at 65.88. NY May Future also followed March and made a distance of carry by nearly one cent.
- There were significant events, such as a bearish WASDE report and the transfer of power in the U.S. to Republican President Donald Trump. The ceasefire in Gaza had no significant impact on the cotton market, leading to high volatility. Ultimately, NY March future closed with a monthly loss of 252 points, while NY May future closed with a monthly loss of 245 points.
- Even Cotlook remained in a very narrow range of 77.25 to 79.05 cents per lbs, indicating very low volatility throughout the trade.
- U.S. exports performed well compared to December, but China remained absent from buying due to tariff concerns. Overall sales were strong for the month, though shipments are lagging behind.
- The Indian physical market remains under pressure. At the beginning of the month, the S6 rate was near and slightly above the 54,000 Rs per candy level, but it continued to decline, eventually breaking the psychological support of the 53,000 mark. Despite significant support from the Cotton Corporation of India (CCI) through Minimum Support Price (MSP) purchases, the rate failed to sustain at a stable level.



- In January, daily cotton arrivals across India initially exceeded 2 lakh bales but gradually declined over the month. However, by the end of the month, arrivals remained above 1,70,000 bales per day. Notably, from Monday to Friday, arrivals were consistent, but during the last two days, the absence of purchasing by the Cotton Corporation of India (CCI) led to a slowdown in arrivals.
- These four months typically reflect the selling behavior of farmers. Farmers, particularly in South India and Maharashtra, tend to be aggressive sellers, whereas those in North India and Gujarat are more reluctant to sell. However, overall, the first four months of the season have seen a record-high arrival of produce.
- The Indian rupee weakened throughout the month, which was supportive of yarn sales for mills.
- During the month, the dollar strengthened against the rupee, rising from 85.50 to 86.63.
- The Indian basis typically stays between 11.50 and 12.50 on most days of the month.
- The arrival in South India will be slower next month, while Central India will experience a major increase in arrivals.
- Hope for the best in the coming month.



Gujarat Spot Rate Changes Jan-2025									
	Staple Length	Mic.	31-12-24	31-01-25	31-01-24	Change (M/M)		Change (Y/Y)	
Variety						Rs./Candy	In Per.(%)	Rs./Candy	In Per.(%)
Shankar 6	29 MM	3.8	53,750	52,900	55,350	-850	-1.58%	-2,450	-4.43%
V-797	V-797 13 % Trash		41,750	40,000	36,650	-1,750	-4.19%	3,350	9.14%
MCX Spot Rate		53,680	53,040	55,420	-640	-1.19%	-2,380	-4.29%	
USD-INR Exchange			85.61	86.61	83.04	1.00	1.17%	3.57	4.30%

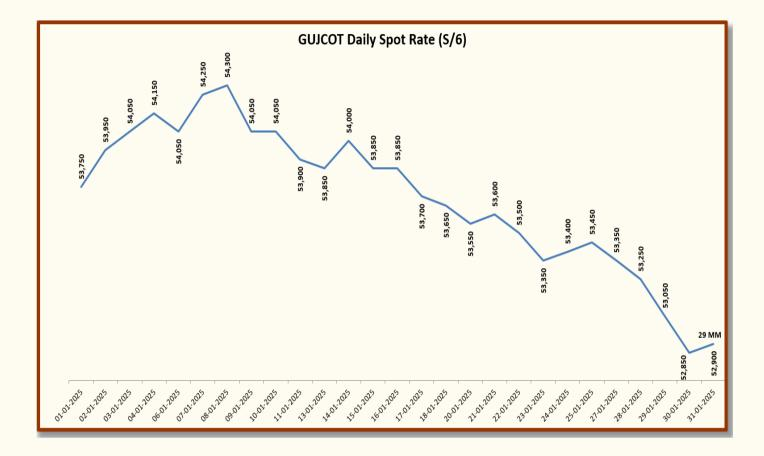
Monthly - Average Spot Rate Jan-2025								
Variety	Staple	Mic.	Price	Average Of				
variety	Length		Low	High	27 Days			
Shankar 6	29	3.8	52,850	54,300	53,691			
V-797 13% Trash		40,000	42,150	41,443				
N	ICX Spot Rate		53,040	54,420	53,822			
USD	Exchange Rate		85.64	86.63	86.24			

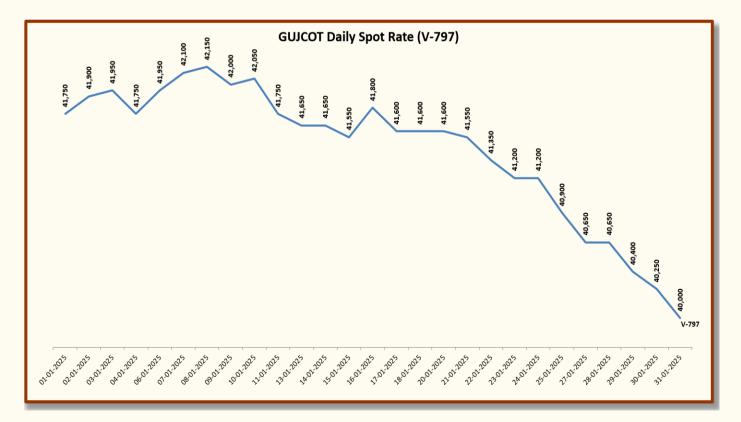


Gujarat Spot Rate Jan-2025							
Date	29-3.8	V-797	MCX Spot Rate	USD-INR Exchange Rate			
01-01-2025	53,750	41,750	53,660	85.64			
02-01-2025	53,950	41,900	53,800	85.75			
03-01-2025	54,050	41,950	54,020	85.77			
04-01-2025	54,150	41,750	54,020	85.77			
06-01-2025	54,050	41,950	54,060	85.83			
07-01-2025	54,250	42,100	54,160	85.71			
08-01-2025	54,300	42,150	54,420	85.84			
09-01-2025	54,050	42,000	54,420	85.85			
10-01-2025	54,050	42,050	54,360	85.97			
11-01-2025	53,900	41,750	54,360	85.97			
13-01-2025	53,850	41,650	54,000	86.58			
14-01-2025	54,000	41,650	54,000	86.63			
15-01-2025	53,850	41,550	53,980	86.36			
16-01-2025	53,850	41,800	53,940	86.55			
17-01-2025	53,700	41,600	53,860	86.61			
18-01-2025	53,650	41,600	53,860	86.61			
20-01-2025	53,550	41,600	53,880	86.57			
21-01-2025	53,600	41,550	53,860	86.58			
22-01-2025	53,500	41,350	53,660	86.32			
23-01-2025	53,350	41,200	53,560	86.46			
24-01-2025	53,400	41,200	53,580	86.20			
25-01-2025	53,450	40,900	53,580	86.20			
27-01-2025	53,350	40,650	53,380	86.34			
28-01-2025	53,250	40,650	53,500	86.52			
29-01-2025	53,050	40,400	53,160	86.54			
30-01-2025	52,850	40,250	53,080	86.63			
31-01-2025	52,900	40,000	53,040	86.61			



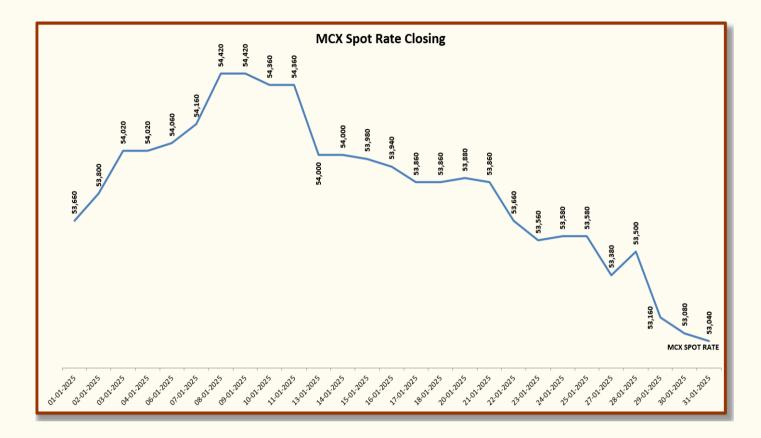
MONTHLY RATE MOVEMENT Jan-2025

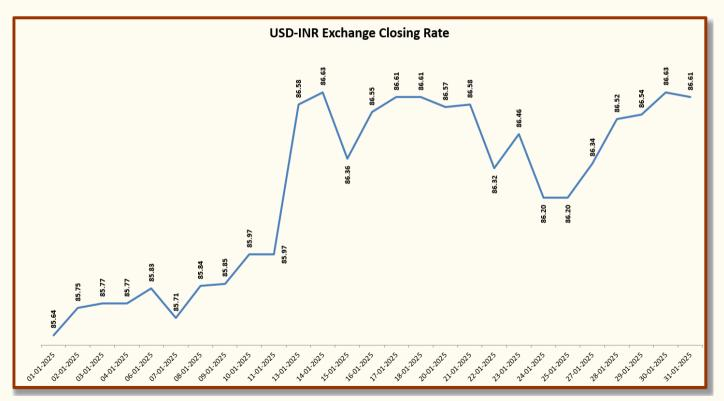




www.gujcot.com





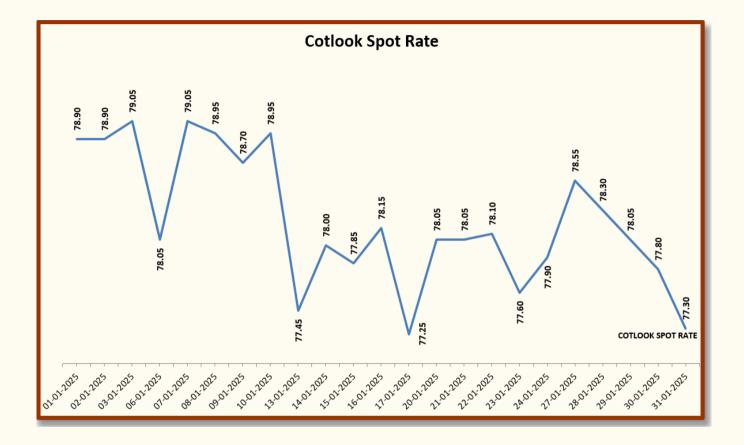


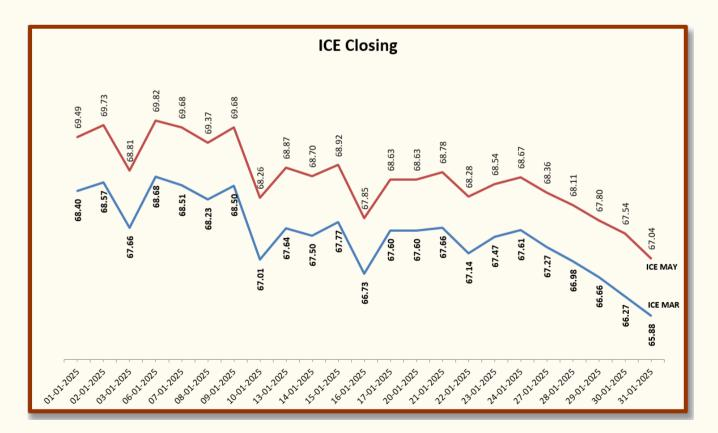


Foreign Cotton Indices & Futures						
Dete	Cotlook	ICE				
Date	Spot Rate	Mar-24	May-24			
01-01-2025	78.90	68.40	69.49			
02-01-2025	78.90	68.57	69.73			
03-01-2025	79.05	67.66	68.81			
06-01-2025	78.05	68.68	69.82			
07-01-2025	79.05	68.51	69.68			
08-01-2025	78.95	68.23	69.37			
09-01-2025	78.70	68.50	69.68			
10-01-2025	78.95	67.01	68.26			
13-01-2025	77.45	67.64	68.87			
14-01-2025	78.00	67.50	68.70			
15-01-2025	77.85	67.77	68.92			
16-01-2025	78.15	66.73	67.85			
17-01-2025	77.25	67.60	68.63			
20-01-2025	78.05	67.60	68.63			
21-01-2025	78.05	67.66	68.78			
22-01-2025	78.10	67.14	68.28			
23-01-2025	77.60	67.47	68.54			
24-01-2025	77.90	67.61	68.67			
27-01-2025	78.55	67.27	68.36			
28-01-2025	78.30	66.98	68.11			
29-01-2025	78.05	66.66	67.80			
30-01-2025	77.80	66.27	67.54			
31-01-2025	77.30	65.88	67.04			



MONTHLY RATE MOVEMENT Jan-2025



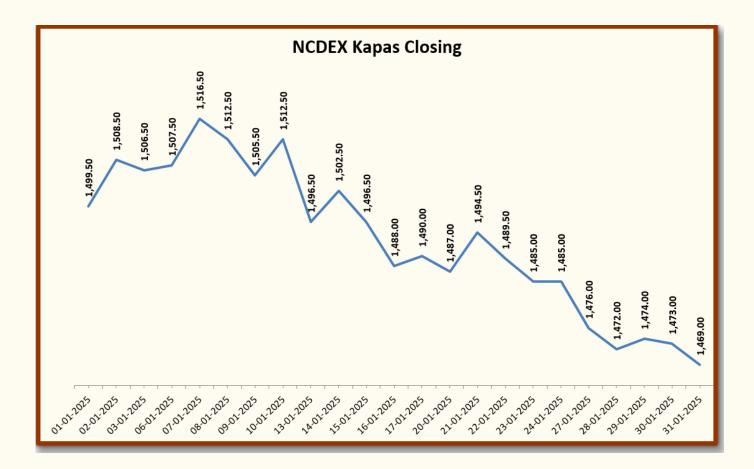


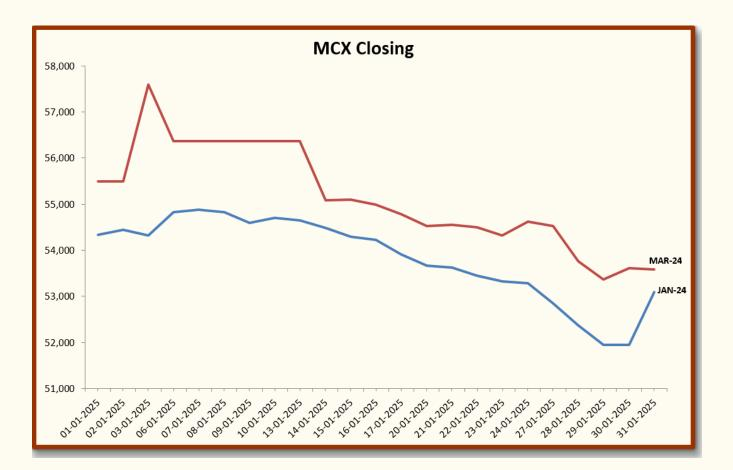
www.gujcot.com



Indian Cotton Futures							
Dete	NCDEX Kapas	МСХ					
Date	30-Apr-25	Jan-25	Mar-25				
01-01-2025	1,499.50	54,330	55,500				
02-01-2025	1,508.50	54,440	55,500				
03-01-2025	1,506.50	54,320	57,600				
06-01-2025	1,507.50	54,830	56,370				
07-01-2025	1,516.50	54,880	56,370				
08-01-2025	1,512.50	54,820	56,370				
09-01-2025	1,505.50	54,590	56,370				
10-01-2025	1,512.50	54,700	56,370				
13-01-2025	1,496.50	54,650	56,370				
14-01-2025	1,502.50	54,480	55,090				
15-01-2025	1,496.50	54,300	55,100				
16-01-2025	1,488.00	54,220	54,990				
17-01-2025	1,490.00	53,910	54,790				
20-01-2025	1,487.00	53,670	54,520				
21-01-2025	1,494.50	53,620	54,560				
22-01-2025	1,489.50	53,450	54,500				
23-01-2025	1,485.00	53,330	54,320				
24-01-2025	1,485.00	53,290	54,620				
27-01-2025	1,476.00	52,850	54,530				
28-01-2025	1,472.00	52,370	53,760				
29-01-2025	1,474.00	51,950	53,360				
30-01-2025	1,473.00	51,950	53,610				
31-01-2025	1,469.00	53,100	53,590				



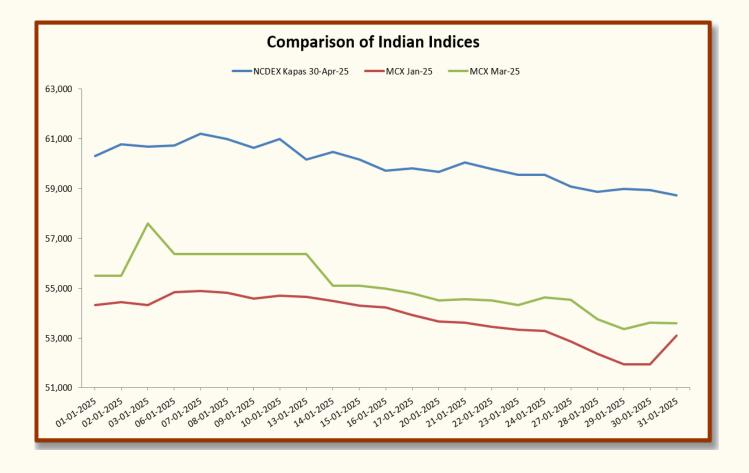






Indian Indices in Rs/Candy Rate						
Data	NCDEX Kapas	МСХ				
Date	30-Apr-25	Jan-25	Mar-25			
01-01-2025	60,321	54,330	55,500			
02-01-2025	60,792	54,440	55,500			
03-01-2025	60,687	54,320	57,600			
06-01-2025	60,740	54,830	56,370			
07-01-2025	61,210	54,880	56,370			
08-01-2025	61,001	54,820	56,370			
09-01-2025	60,635	54,590	56,370			
10-01-2025	61,001	54,700	56,370			
13-01-2025	60,164	54,650	56,370			
14-01-2025	60,478	54,480	55,090			
15-01-2025	60,164	54,300	55,100			
16-01-2025	59,720	54,220	54,990			
17-01-2025	59,824	53,910	54,790			
20-01-2025	59,668	53,670	54,520			
21-01-2025	60,060	53,620	54,560			
22-01-2025	59,798	53,450	54,500			
23-01-2025	59,563	53,330	54,320			
24-01-2025	59,563	53,290	54,620			
27-01-2025	59,092	52,850	54,530			
28-01-2025	58,883	52,370	53,760			
29-01-2025	58,988	51,950	53,360			
30-01-2025	58,935	51,950	53,610			
31-01-2025	58,726	53,100	53,590			

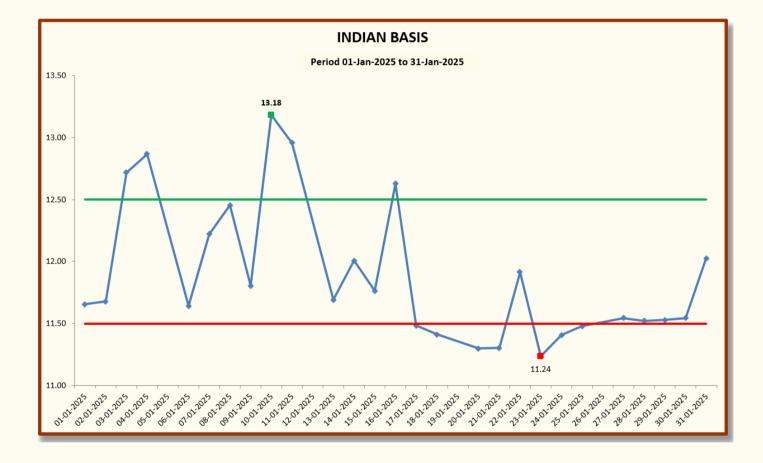






INDIAN BASIS							
DATE	29 MM	USD-INR	Cents/lb	ICE NEAREST FUTURE	BASIS		
01-01-2025	53,750	85.64	80.05	68.40	11.65		
02-01-2025	53,950	85.75	80.25	68.57	11.68		
03-01-2025	54,050	85.77	80.38	67.66	12.72		
04-01-2025	54,150	85.77	80.53	67.66	12.87		
06-01-2025	54,050	85.83	80.32	68.68	11.64		
07-01-2025	54,250	85.71	80.73	68.51	12.22		
08-01-2025	54,300	85.84	80.69	68.23	12.46		
09-01-2025	54,050	85.85	80.30	68.50	11.80		
10-01-2025	54,050	85.97	80.19	67.01	13.18		
11-01-2025	53,900	85.97	79.97	67.01	12.96		
13-01-2025	53,850	86.58	79.33	67.64	11.69		
14-01-2025	54,000	86.63	79.51	67.50	12.01		
15-01-2025	53,850	86.36	79.53	67.77	11.76		
16-01-2025	53,850	86.55	79.36	66.73	12.63		
17-01-2025	53,700	86.61	79.08	67.60	11.48		
18-01-2025	53,650	86.61	79.01	67.60	11.41		
20-01-2025	53,550	86.57	78.90	67.60	11.30		
21-01-2025	53,600	86.58	78.96	67.66	11.30		
22-01-2025	53,500	86.32	79.05	67.14	11.91		
23-01-2025	53,350	86.46	78.71	67.47	11.24		
24-01-2025	53,400	86.20	79.02	67.61	11.41		
25-01-2025	53,450	86.20	79.09	67.61	11.48		
27-01-2025	53,350	86.34	78.81	67.27	11.54		
28-01-2025	53,250	86.52	78.50	66.98	11.52		
29-01-2025	53,050	86.54	78.19	66.66	11.53		
30-01-2025	52,850	86.63	77.81	66.27	11.54		
31-01-2025	52,900	86.61	77.91	65.88	12.03		







MONTHLY RATE MOVEMENT Jan-2025

Team Gujcot thanks the Broker Panel

Shri Sujalbhai, Shri Jagdishbhai, Shri Sandipbhai, Shri Ananbhai, Shri Ajaybhai, Shri Jatinbhai, Shri Manishbhai, Shri Anilbhai, Shri Niravbhai, Shri Divyeshbhai and Shri Mukeshbhai Purohit.

Report Sponsors:

Click on Sponsor's Logo to visit Sponsor's Website







ANSH EXPORTS AXITA COTTON

For, Gujcot Trade Association

SPINNING MILL PVT. LTD.

Akash Shah

[President]

For, Gujcot Trade Association

Ajay Shah

[Secretary]